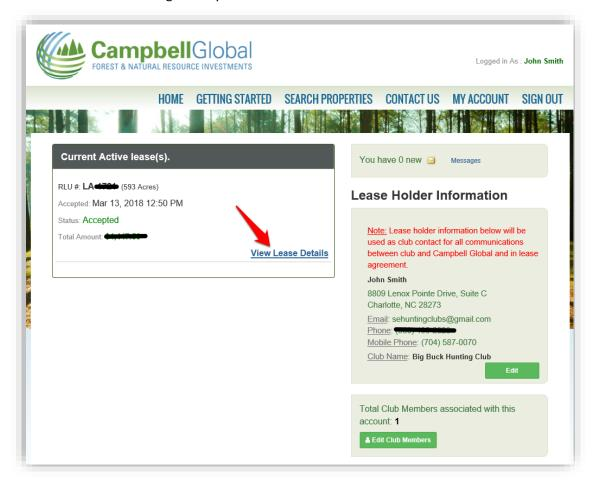
How to Pay Your Lease Fee

1. Login to your account on our website by entering in the username and password provided into the Member Login section:



2. After logging in, you will be directed to the account home page. Click the "View Lease Details" link to view details about the lease that has been assigned to your account:



3. <u>Payment Options</u>: We currently offer two options for making your lease payment:

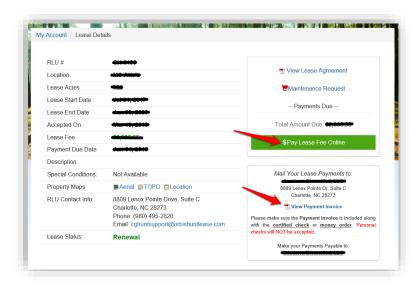
a. Pay Online with an eCheck

i. Electronic check payments require a bank routing number and account number. Payments take 5-10 days for processing.

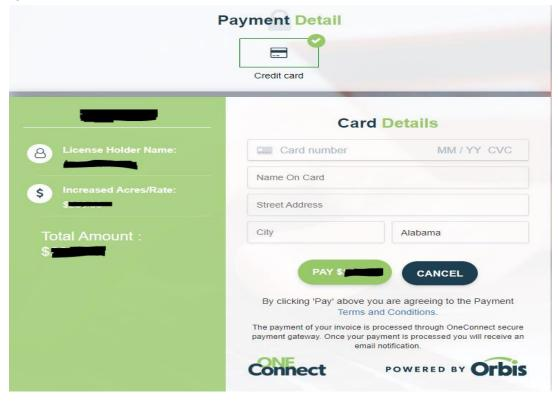
b. Mail-In Payment (Certified Check or Money Order)

i. Mailed-in payments MUST be accompanied with the payment invoice.

Select the payment option you wish to use:



If you choose to pay online, you will be directed to our secure payment gateway where you will be asked to enter in your e-check info:



If you choose to mail in your payment, you will need to print the payment invoice and submit it along with the FULL payment to the address listed on the invoice document.